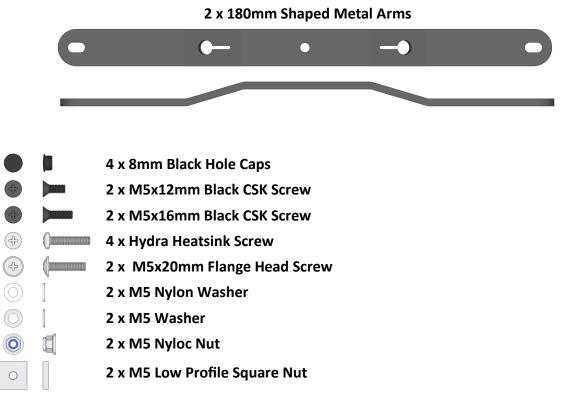
# OTM-ARM-S INSTALATION INSTRUCTIONS

#### Use to:

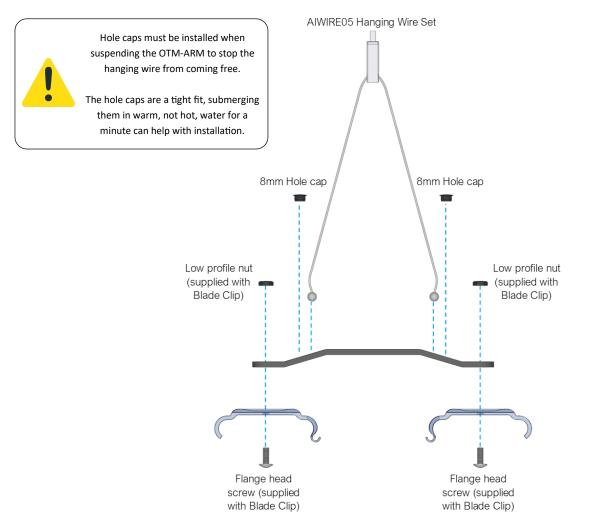
- Mount 2 AI Hydra 26/32/64\* LED lights to the D-D OTM Rail or Ecotech Radion RMS Rail.
- Mount 2 AI Blade LED lights on the D-D OTM Rail or Ecotech Radion RMS rail. Requires AI Blade Clips (not supplied).
- Suspend 2 AI Blade LED lights on the D-D Wire Kit (AIWIRE05). Requires AI Blade Clips (not supplied).

#### **OTM-ARM-S Set includes**

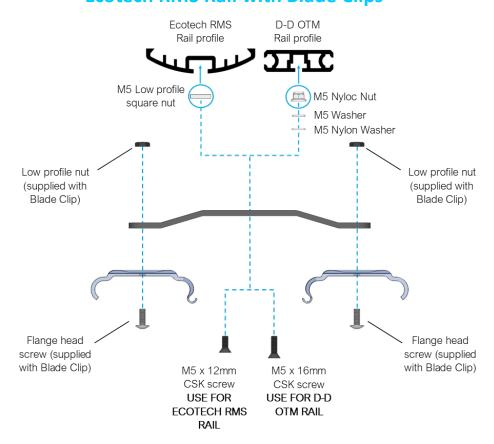




### Suspending 2 x AI Blade LED Lights using AIWIRE05 and Blade Clips



## Mounting 2 x AI Blade LED Lights on the OTM RAIL or Ecotech RMS Rail with Blade Clips



## Mounting Hydra 26/32/64\* LED lights on D-D OTM RAIL or Ecotech Radion RMS Rail

