
# OTM-ARM-M INSTALATION INSTRUCTIONS

#### Use to:

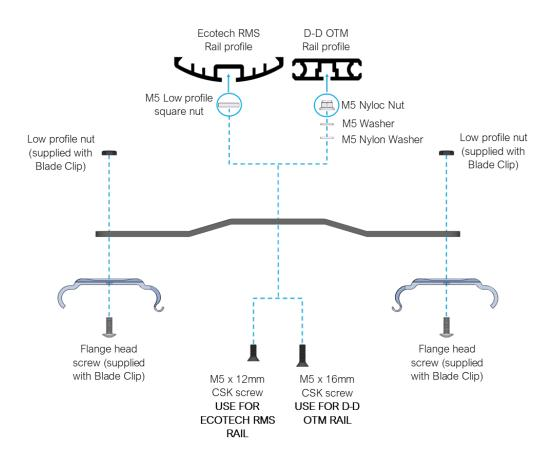
- Mount 2 x AI Hydra 52/64 LED lights to the D-D OTM Rail or Radion RMS Rail.
- Mount 2 or 3 x AI Blade LED lights on the D-D OTM Rail. Requires AI Blade clips (not supplied).
- Suspend 2 or 3 x AI Blade LED lights on the D-D Wire Kit (AIWIRE05). Requires AI Blade clips (not supplied).
- Hybrid mount 2 x AI Blade LED lights alongside AI Hydra 26/32/52/64 LED Lights on the D-D OTM Rail. Requires AI Blade clips (not supplied).

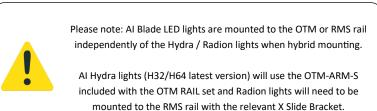
## **OTM-ARM-M Set includes**



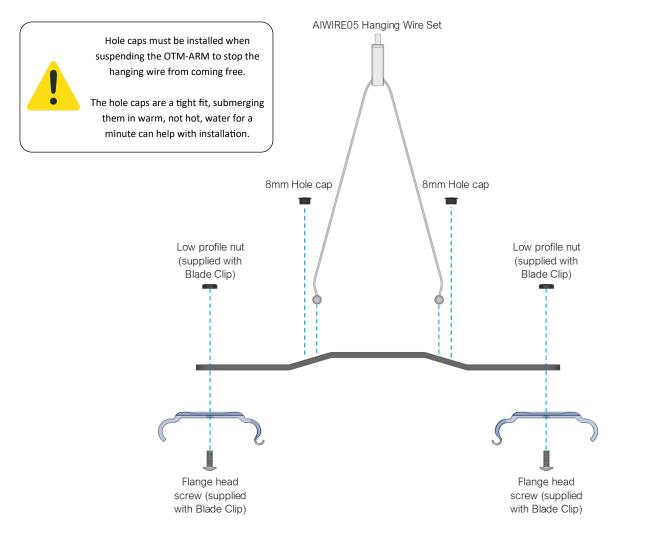


# (Hybrid) Mounting 2 x AI Blade LED lights on D-D OTM RAIL or RMS Rail Using Blade Clips

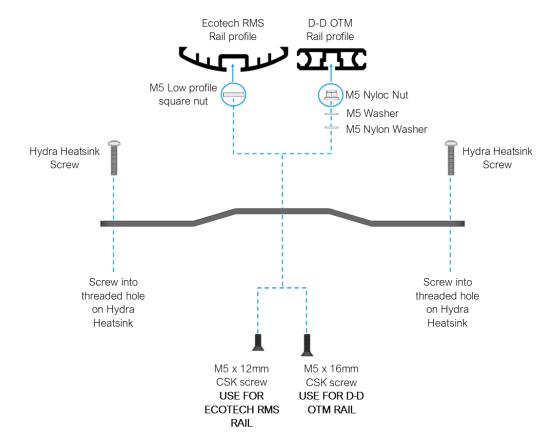




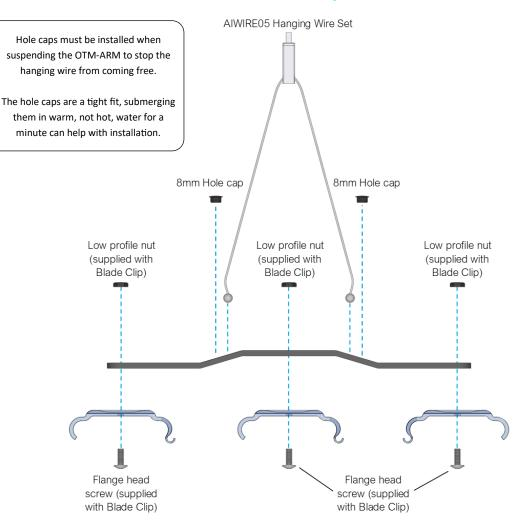
## Suspending 2 x AI Blade LED Lights using AIWIRE05 and Blade Clips



### Mounting Hydra 64 or 52 on the OTM RAIL or Ecotech RMS Rail



## Suspending 3 x AI Blade LED Lights using AIWIRE05 and Blade Clips



Mounting 3 x AI Blade LED Lights on the OTM RAIL

#### with Blade Clips

